



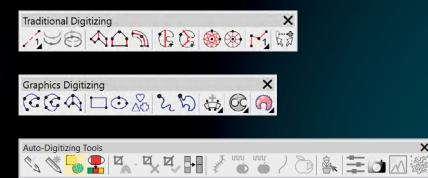
The world's favorite design and digitizing embroidery solution is better than ever!



Download your 14-Day FREE Trial wilcom.com/free-trial

wilcom.com

Powerful Digitizing Tools




Additional Control & Editing Tools

- ✓ Auto-move start and end points while digitizing
- ✓ Intelligently and automatically sequence embroidery
- ✓ Reduce costly trims and jumps
- ✓ Push travel runs to the design edge
- ✓ Automatically remove overlaps
- ✓ Automatic stitch file recognition for easy editing
- ✓ Full control of quality stitch setting, density, underlay, and pull compensation
- ✓ Powerful transformation & shapingTools
- ✓ In-built galleries
- ✓ 200 Motifs, 60 Program Splits, plus more



Quality Assurance Tools




Bluebird designed with Spiral Fills

Travel through your embroidery design by **Object, Segment, Color, Function, Trim** or **Stitch-By-Stitch.**

Accordion Spacing

Spacing between dense and open stitch, producing a graduated shading effect that's time-consuming to achieve manually.





Thread Charts and Colorways

Pre-installed popular industry thread charts.

Create and save multiple colorways.

Automatically match design color to threads.




Selection of NEW Stitch Types and Features

Spiral Fills

ENHANCED

Create true spirals in seconds and edit the density. Place the centre of the spiral either inside or outside the shape. Choose in/out or out/in stitch direction.





Stitch spacing: 3mm

Stitch spacing: 5mm

Contour Stitch

An effect that follows the shape of an object and creates a curved effect adding a sense of movement.




Photo Flash

Traditionally used to transform black-and-white photographic images into realistic embroidery designs quickly.



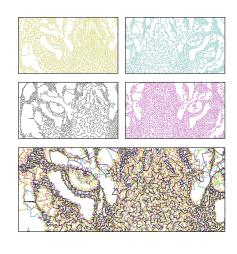
Color PhotoStitch

Converts a multi-color photographic file into a color digitized designs, creating an artists stitch effect.



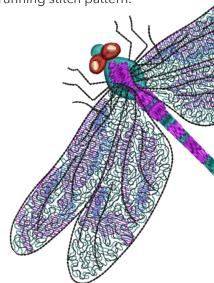
Reef Photo Stitch

Experience the magic of Reef Photo Stitch. Automatically produce a single-color design. Use CorelDRAW to separate colors and create a multi-color embroidery.



Stipple Fill

Creates a textured effect and fills a closed shape with a meandering running stitch pattern.



Production Workshall The delity of the control of

Getting Designs Ready for Production

Production Worksheets with Barcodes

Create a user-friendly worksheet with design information, thread color, and unique barcode.

Product Preview and Approval Sheets

Preview designs on pre-installed product images. Instantly generate & email approvals.

Design Library

All your designs are automatically indexed. Available in a single view.

Search and sort embroidery and graphic designs.

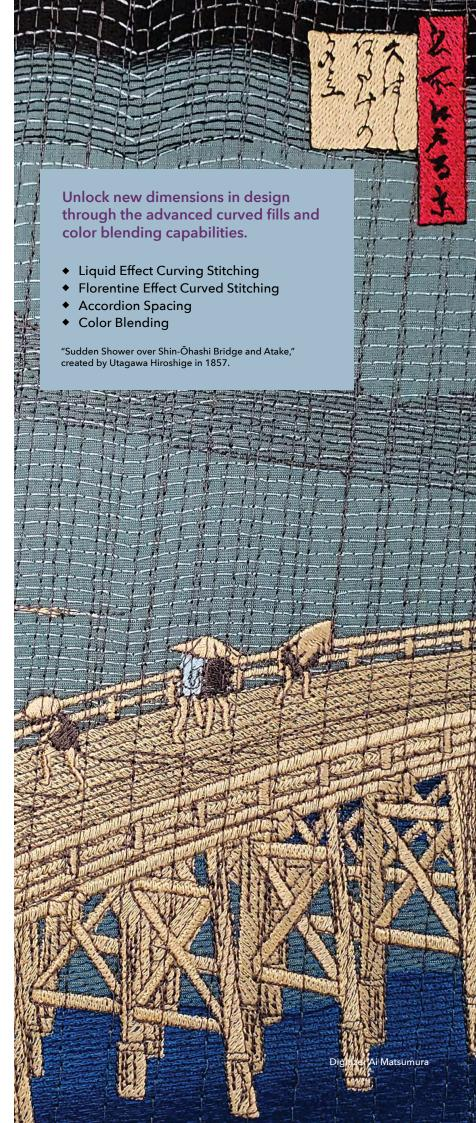
The latest CorelDRAW® Graphics Suite Included

A "One-Click" conversion of artwork to Embroidery!

EmbroideryStudio is integrated with CorelDRAW® Graphics Suite - the world's premier graphic design solution for embroidery. Streamline your entire process from concept to production and save time.







EmbroideryStudio Digital Edition

COMPARISON TABLE





Ultimate embroidery & multi-decoration solution



Decorating

Professional embroidery & multi-decoration solution



Editing

Designs, monograms & lettering editing software



Lettering

Automatic lettering, customising & machine connection software

| | | | | software |
|---|----------|-------------------|----------|----------|
| Annual Subscription Plan Monthly Subscription Plan | ✓ | - - | - - | : : |
| Open and Export embroidery files | ✓ | ✓ | ✓ | ✓ |
| Create Lettering and monograms | ✓ | ✓ | ✓ | ✓ |
| Professionally digitized embroidery fonts | 228 | 228 | 228 | 228 |
| Recolor and assign thread charts | ✓ | ✓ | ✓ | ✓ |
| Edit and Reshape designs | ✓ | ✓ | ✓ | ✓ |
| Adjust stitch settings | ✓ | ✓ | ✓ | ✓ |
| Team Name name drop | ✓ | ✓ | ✓ | ✓ |
| Outline stitch types | 14 | 6 | 4 | |
| Fill stitch types | 15 | 5 | | |
| Stitch Effects | 16 | 9 | | |
| Manual Digitizing Tools | 16 | 5 | | |
| Auto digitize designs | ✓ | ✓ | | |
| CorelDRAW® Graphics Suite | ✓ | ✓ | | |
| Offset and borders | ✓ | ✓ | | |
| Create applique | ✓ | ✓ | | |
| Partial applique | ✓ | | | |
| Branching and automatic sequencing | ✓ | | | |
| Shaping tools | ✓ | | | |
| Styles | ✓ | | | |
| Embroidery clipart browser | ✓ | | | |
| Jagged Edge effect | ✓ | | | |
| Hand Stitch effect | ✓ | | | |
| Add-on Elements available to purchase | 12 | 6 | 2 | 2 |
| | | | | |

Lettering in the **Designing** level offers effortless creativity!



Over 228 professionally digitized fonts in a variety of themes and styles

- Legendary Wilcom quality
- Optimized for 4mm small lettering
- Center-out sewing on caps
- Automatic conversion of True Type Font
- Complete set of 159 characters
- 10 Lettering baselines
- Fixed Line, arc, circle, any shape
- Predefined lettering envelop shapes
- Lettering Art Gallery



Error-free name drop with Team Names

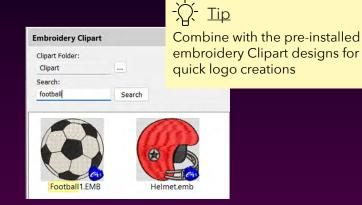
- Individual name and logo combination
- Import a list of names from a CSV file
- Instant logo creation for each name
- Automatic re-sequencing for production

Perfect multiple borders every time!

Use any combination of 10 object types, each with independent properties.

Effortlessly add graduated color!

Use the Color Blending tool on any object.









Flexible Payment Options: One-time purchase, annual, or monthly subscriptions available.



Online help help.wilcom.com

Community forum community.wilcom.com

Product hints and tips productblog.wilcom.com

